BACKLIT TABLE THROW FULL COLOR FRONT 6FT

PRODUCT CODE: BLTTHRW6G





PRODUCT DESCRIPTION

New Backlit Table Throws are now available! Light up your front panel custom graphic that is made to fit 6ft. tables. This throw is finished 4-sided - which completely covers the front, back and sides of the table. Our Backlit Table Throws fit tapered and taut around the table and secures under its legs with sewn in rubber feet at each corner.

DISPLAY DIMENSION	72" W x 29" H x 23.5" D	
GRAPHIC DIMENSIONS	76.5″W x 31.25″H	
GRAPHIC MATERIAL		
Dye-Sub Backlit Fabric (Front) / Black Stretch Fabric (Top, Back, and Sides)		
GRAPHIC FINISHING		
Dye-Sub Printing (Front Panel)		
DISPLAY CONSTRUCTION		
Edges Sewn		
LIGHT SPECIFICATION		
Qty.2 - 20w LED Strips - 10 LED lights per strip / 2w each		
COMPATIBLE TABLE SIZE		
6ft Table: 72" L x 24" W x 29" H		
SHIPPING WEIGHTS & DIMENSIONS		
Shipping Weight	6 lbs	
Shipping Dimensions	28" L x 6" W x 6" H	
GRAPHIC TURN AROUND TIME		
2 business day after proof approval		
AVAILABILI	ТҮ СА	





833.257.6278 | indydisplays.com

BACKLIT TABLE THROW FULL COLOR FRONT 8FT







PRODUCT DESCRIPTION

New Backlit Table Throws are now available! Light up your front panel custom graphic that is made to fit 8ft. tables. This throw is finished 4-sided - which completely covers the front, back and sides of the table. Our Backlit Table Throws fit tapered and taut around the table and secures under its legs with sewn-in rubber feet at each corner.

DISPLAY DIMENSION	96″ W	′ x 29″ H x 23.5″ D		
GRAPHIC DIMENSIONS	100″V	V x 32.5″ H		
GRAPHIC MATERIAL				
Dye-Sub Backlit Fabric (Front) / Black Stretch Fabric (Top, Back, and Sides)				
GRAPHIC FINISHING				
Dye-Sub Printing (Front Panel)				
DISPLAY CONSTRUCTION				
Edges Sewn				
LIGHT SPECIFICATION				
Qty.2 - 20w LED Strips - 10 LED lights per strip / 2w each				
COMPATIBLE TABLE SIZE				
8ft Table: 96" L x 24" W x 29" H				
SHIPPING WEIGHTS & DIMENSIONS				
Shipping Weight	7 lbs			
Shipping Dimensions	28″ L	x 6" W x 6" H		
GRAPHIC TURN AROUND TIME				
2 business day after proof approval				
AVAILABILI	TY C	Δ		







833.257.6278 | indydisplays.com









Qty.1 - Nylon Carry Bag

Qty.2 - 20w LED Strips

Qty.1 - 6' DC Cable



Qty.1 - UL Power Plug



Qty.1 - AC Transformer



Qty.1 - 4 Sided Graphic w/ Full Color Front Side








Remove all contents from carrying case.



Separate and apply each LED strip to the legs of the table - on opposite sides (one at each end).




Slide adjustable clamp over vertical legs (towards the front graphic).






Connect AC cable (black) to DC cable (white).



Connect DC cable (white) to LED strip.



Drape throw over table. Slip corner feet under each table leg to secure and keep throw taut. Connect power plug to wall to turn LED strips on.



833.257.6278 | indydisplays.com